

Elmbrook Schools

Panorama Student Survey (School-Level) 6-12 Spring 2019



Report created by Panorama Education





Summary

| Topic Description | Results | Benchmark |
|---------------------------------------------------------------------------------------------------------------------------------------------------------------------------------------------|-----------------------------------------------|------------------------------------------------------|
| Elmbrook custom | 3.7 0.0 since last survey | |
| School Belonging How much students feel that they are valued members of the school community. | 3.4 • 0.1 since last survey | 20th - 39th percentile compared to others nationally |
| School Engagement How attentive and invested students are in school. | 2.9 0.0 since last survey | Oth - 19th percentile compared to others nationally |
| School Learning Strategies How well students deliberately use strategies to manage their own learning processes generally. | 3.4 0.0 since last survey | Oth - 19th percentile compared to others nationally |
| School Rigorous Expectations How much students feel that their teachers hold them to high expectations around effort, understanding, persistence, and performance in class. | 3.7 0.0 since last survey | Oth - 19th percentile compared to others nationally |
| School Teacher-Student Relationships How strong the social connection is between teachers and students within and beyond the school. | 3.5 0.0 since last survey | Oth - 19th percentile compared to others nationally |
| Valuing of School How much students feel that school is interesting, important, and useful. | 3.6 0.0 since last survey | 20th - 39th percentile compared to others nationally |

2,525 responses

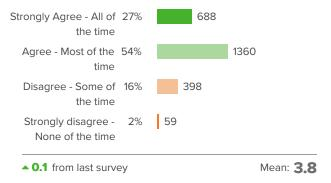


Elmbrook custom

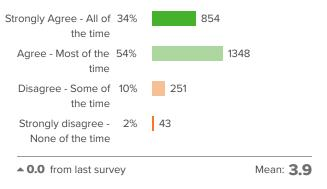


How did people respond?

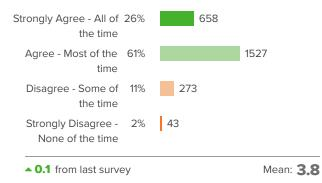
Q.1: I believe that what I learn in school is preparing me to be successful for my plans after high school.



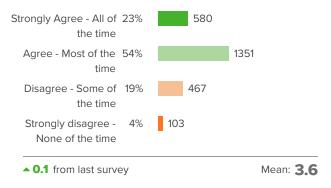
Q.2: I am aware of different career options that match my different strengths, interests, and personality.



Q.3: I can use resources to find specific information on a career as well as similar careers.



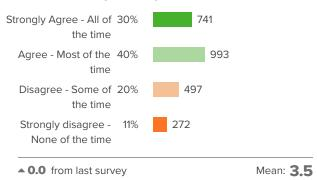
Q.4: I have set a meaningful Academic and Career Planning goal that will positively impact my future.







Q.5: There is an adult at my school that I feel I could talk to if I had a personal problem.



458

606

173

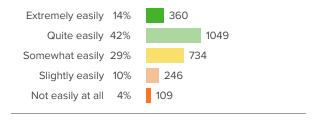
1265

Q.7: I am able to manage my stress level.

Q.6: My school provides me with a safe environment.

| Strongly Agree - All of 37% the time | 935 | |
|--------------------------------------------|-----|------------------|
| Agree - Most of the 52% time | 13 | 301 |
| Disagree - Some of 9% the time | 222 | |
| Strongly disagree - 2% None of the time | 41 | |
| ▲ 0.0 from last survey | | Mean: 4.0 |

Q.8: When you are feeling pressured, how easily can you stay in control?



▲ 0.0 from last survey

Mean: 3.5

▲ 0.0 from last survey

None of the time

Strongly Agree - All of 18%

Agree - Most of the 51%

Disagree - Some of 24%

Strongly disagree - 7%

the time

the time

time

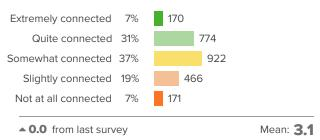


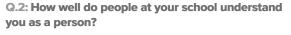
School Belonging

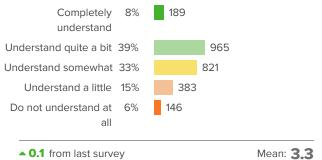


How did people respond?

Q.1: How connected do you feel to the adults at your school?

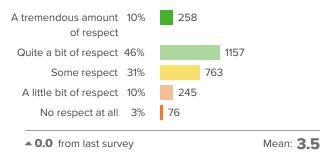






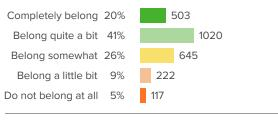
Q.3: How much do you matter to others at this school? Matter a tremendous 9% 224 amount Matter quite a bit 39% 981 Matter somewhat 34% 862 Matter a little bit 12% 311 Do not matter at all 5% 126 A.0.0 from last survey







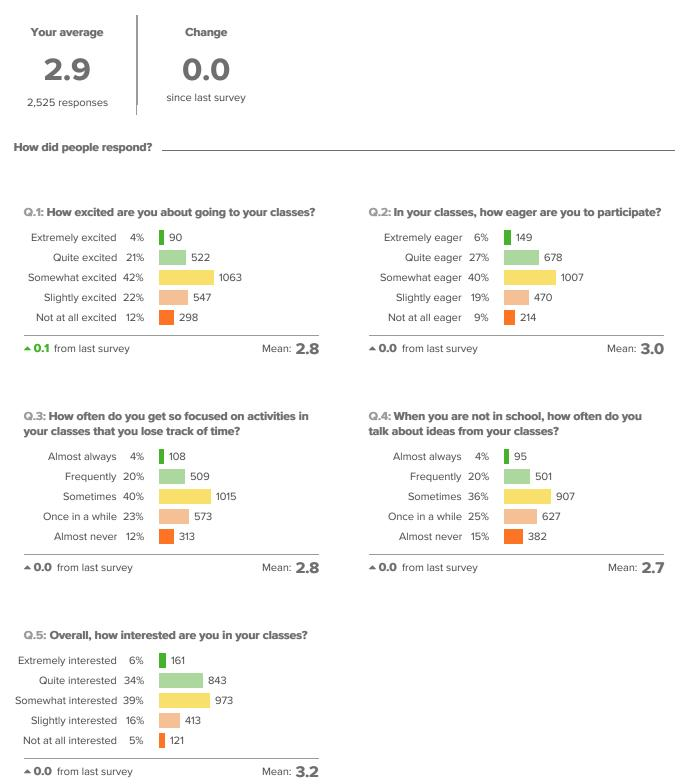
Q.5: Overall, how much do you feel like you belong at your school?



▲ 0.0 from last survey



School Engagement





School Learning Strategies

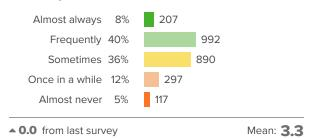


Change

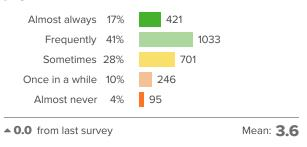
since last survey

How did people respond?

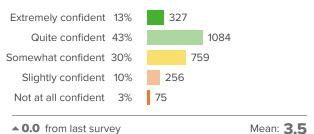
Q.1: How often do you use strategies to learn more effectively?



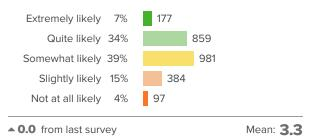
Q.2: Before you start on a challenging project, how often do you think about the best way to approach the project?



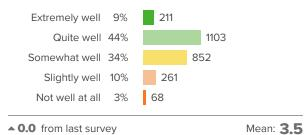
Q.3: How confident are you that you can choose an effective strategy to get your schoolwork done well?



Q.4: When you get stuck while learning something new, how likely are you to try a different strategy?



Q.5: Overall, how well do your learning strategies help you learn more effectively?

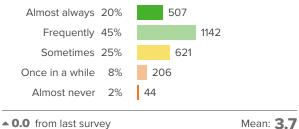




School Rigorous Expectations

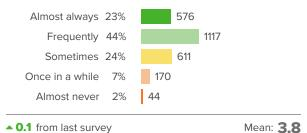


Q.1: How often do your teachers take time to make sure you understand the material?

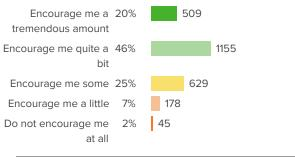


▲ 0.0 from last survey

Q.2: How often do your teachers make you explain your answers?



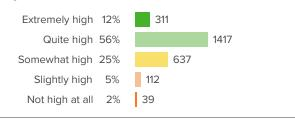
Q.3: How much do your teachers encourage you to do your best?



▲ 0.1 from last survey

```
Mean: 3.8
```

Q.4: Overall, how high are your teachers' expectations of you?

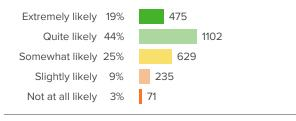


▲ 0.0 from last survey





Q.5: When you feel like giving up on a difficult task, how likely is it that your teachers will make you keep trying?



• 0.1 from last survey



School Teacher-Student Relationships

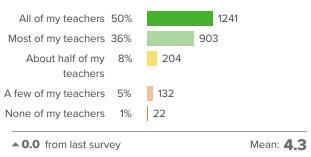


Change

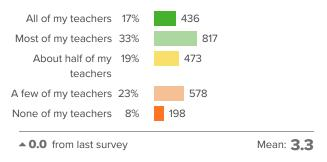
since last survey

How did people respond?

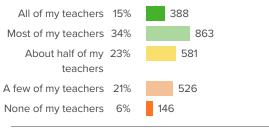
Q.1: How many of your teachers are respectful towards you?



Q.2: If you walked into class upset, how many of your teachers would be concerned?



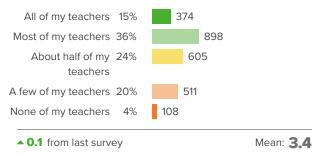
Q.3: If you came back to visit class three years from now, how many of your teachers would be excited to see you?



▲ 0.0 from last survey

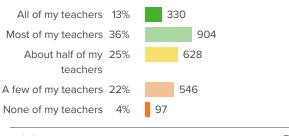
```
Mean: 3.3
```

Q.4: When your teachers ask how you are doing, how many of them are really interested in your answer?





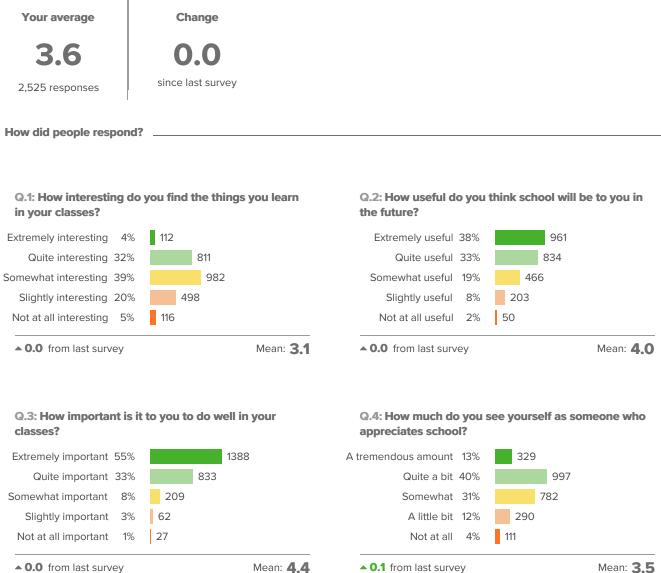
Q.5: How many of your teachers would you be excited to have again in the future?



▲ 0.0 from last survey



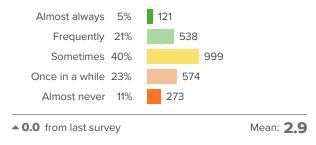
Valuing of School



▲ 0.0 from last survey

Mean: 4.4

Q.5: How often do you use ideas from school in your daily life?





Background Questions How did people respond? Q.1: Place a check in the box for all of the following Q.2: Grade Level opportunities you have participated in during the 457 6th 18% 2018-19 school year: 483 7th 19% Launch 24% 259 8th 18% 461 Dual Enrollment 4% 40 9th 343 14% Academy 10th 11% 279 Youth Apprenticeship 5% 52 11th 11% 275 108 Mentorship 10% 12th 9% 221 AVID (the elective) 18% 193 PLTW EDD 22% 237 Business Leadership 6% 63 Career Employment 112 11% Opportunities (CEO)